# Wisconsin

## **Energy Efficiency Jobs in America**



#### What are EE jobs?

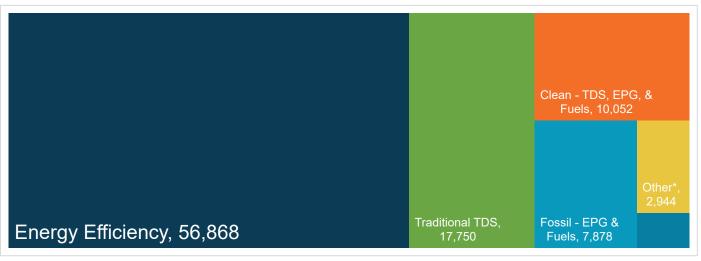
Jobs that deliver goods and services that lower energy use by improving energy efficiency with a focus on appliances, buildings, data systems, financing, new technologies, and more.

#### What do EE workers do?

- Manufacture and install high-efficiency systems, controls, windows, insulation, and ENERGY STARcertified appliances and products in existing and new homes, commercial and industrial buildings.
- Design and construct high-performance buildings such as those earning nationally recognized sustainability and environmental performance ratings.
- Upgrade and repair heating, air conditioning, and ventilation (HVAC) and water heating equipment.
- **Educate** property owners and managers on building improvements to unlock savings for businesses, homeowners, schools, states, municipalities, military bases, and more.
- Analyze building data using software to maximize energy savings through targeted performance improvements and behavioral changes.
- Review and approve loans to finance energy savings performance contracts to improve the comfort, health, and operational costs of buildings.

#### How does EE compare in Wisconsin?

Energy efficiency is the largest energy sector in Wisconsin.



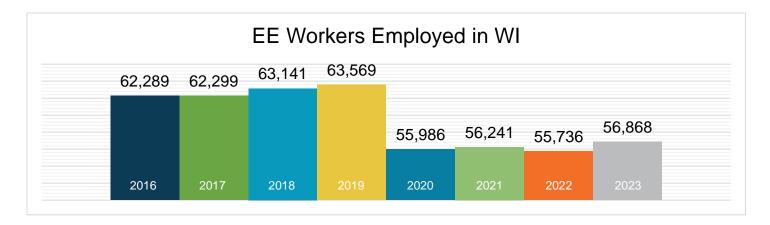
TDS = Transmission, Distribution & Storage EPG = Electric Power Generation Nuclear (EPG & Fuels) = 1,112

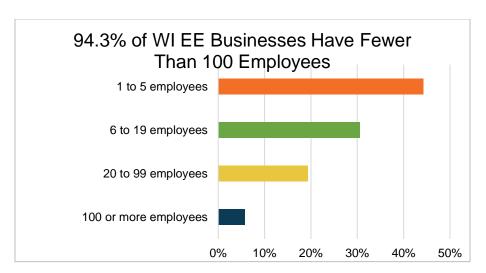
\*Includes other energy subsectors such as corn ethanol, woody biomass, large hydropower, and others.





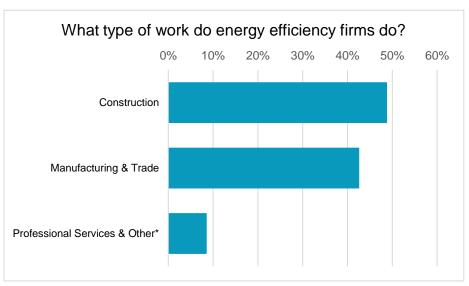
### What does EE look like in Wisconsin?



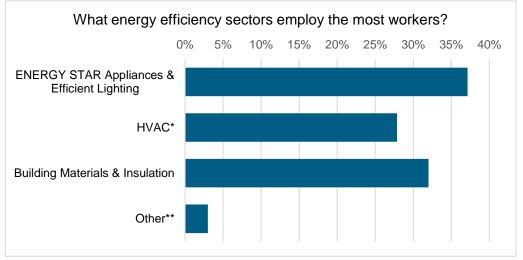








<sup>\*</sup>Professional services include finance/accounting, architecture, engineering, R&D, etc. and other includes maintenance, and business, and nonprofit organizations.

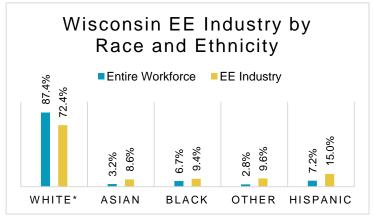




#### How is EE doing on diversity in Wisconsin?

Demographic data is critical to measure progress in expanding the diversity of the EE industry. A more inclusive industry that reflects the communities it serves is a stronger one that better meets the needs of all U.S. residents. Promoting diversity in hiring is key to maintaining a future workforce of qualified professionals and ensuring all Wisconsin communities are represented in the EE sector.

The EE industry needs to do more to prioritize minorities and women for training and support that enables access to employment at Wisconsin businesses.



 $^{\star}$ Includes non-Hispanic and Hispanic whites.



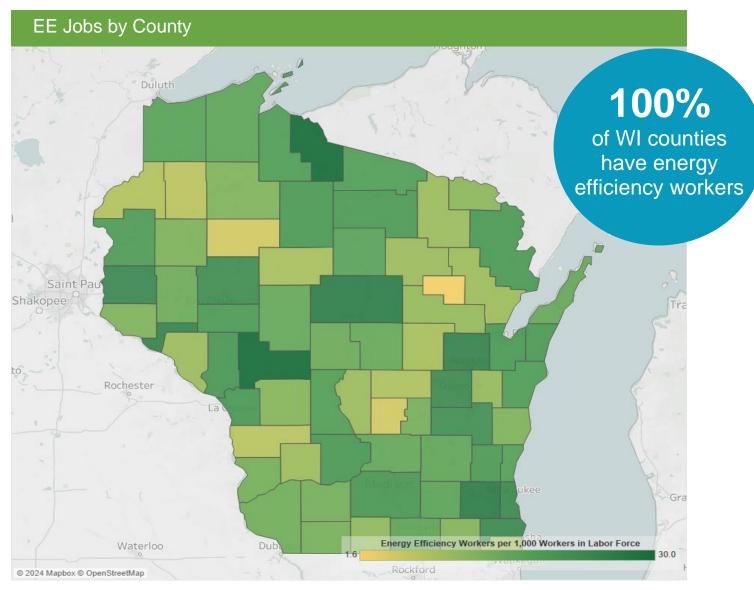
Note: The U.S. Bureau of Labor Statistics (BLS) only includes two genders in their survey. Non-binary gender data is missing from this document due to this limitation.



<sup>\*</sup>Heating, ventilation, air conditioning of higher than standard efficiency/renewable heating & cooling

<sup>\*\*</sup>Other such as energy audits, building certifications, and software services

### Energy Efficiency Jobs are Everywhere



The energy efficiency job concentration displayed above is capped at thirty jobs per thousand in order to maintain observable differences between the majority of counties within the state. This is done to eliminate the influence outliers have on overall color gradient. For a full list of energy efficiency jobs by county, please visit the Department of Energy's (DOE) United States Energy and Employment Report (USEER) County-Level data site at <a href="https://www.energy.gov/media/330956">https://www.energy.gov/media/330956</a>.

Congressional			Metropolitan Areas							
District	Jobs		Area	Jobs		Area				
1	8,016		Appleton	2,839		Madison	7,841			
2	8,277		Chicago-Naperville-Elgin	666		Milwaukee-Waukesha-West Allis	19,200			
3	6,936		Duluth	273		Minneapolis-St. Paul-Bloomington	977			
4	6,842		Eau Claire	1,712		Oshkosh-Neenah	2,116			
5	5,810		Fond du Lac	996		Racine	1,756			
6	8,454		Green Bay	3,335		Sheboygan	779			
7	7,105		Janesville-Beloit	1,119		Wausau	1,842			
8	5,428		La Crosse-Onalaska	1,388		Rural	10,029			

State Senate										
District	Jobs		District	Jobs		District	Jobs		District	Jobs
1	3,417		11	2,933	Ì	21	2,068		31	622
2	2,506		12	2,907		22	226		32	1,359
3	1,790		13	2,014		23	2,372		33	614
4	4,415		14	1,874		24	1,409			
5	3,666		15	627		25	1,681			
6	1,279		16	2,743		26	1,892			
7	779		17	1,875		27	324			
8	2,880		18	1,479		28	425			
9	1,096		19	2,022		29	558			
10	1,943		20	862		30	213			

State Assembly										
District	Jobs		District	Jobs		District	Jobs		District	Jobs
1	921		28	910	1	55	2,007	ĺ	82	193
2	1,325		29	598	1	56	<10		83	230
3	1,168		30	424		57	<10		84	<10
4	1,352		31	1,799		58	494		85	260
5	509		32	616		59	85		86	<10
6	639		33	526		60	278		87	295
7	1,021		34	1,253		61	1,136		88	126
8	751		35	1,137		62	915		89	87
9	<10		36	524		63	<10	]	90	<10
10	3,594		37	1,446		64	225		91	<10
11	656		38	270		65	<10		92	400
12	153		39	307		66	<10		93	219
13	2,471		40	589		67	966	J	94	1,149
14	540		41	648		68	938		95	<10
15	635		42	662		69	457		96	206
16	1,273		43	276		70	1,104		97	529
17	<10		44	<10		71	297		98	18
18	<10		45	348		72	11		99	146
19	<10		46	565		73	547			
20	420		47	1,976		74	677			
21	354		48	189		75	449			
22	1,336		49	681		76	1,047			
23	974		50	588		77	275			
24	553		51	596		78	563			
25	152		52	680		79	73			
26	775		53	793		80	197			
27	173		54	<10		81	48			









The Building Performance Association (BPA) is a 501(c) 6 nonprofit industry association that serves as the hub for businesses, nonprofits, and government agencies working to make America's homes more comfortable, healthy, and energy efficient. Our mission is to transform the market for the home performance industry through advocacy, education, professional development, and networking. Visit www.building-performance.org.

E4TheFuture is dedicated to bringing clean, efficient energy home for every American and promotes energy solutions to advance climate protection and economic fairness. Visit www.E4TheFuture.org.

BW Research Partnership is a full-service, economic and workforce research consulting firm with offices in Carlsbad, California and Wrentham, Massachusetts. It is the nation's leading provider of accurate, comprehensive energy and clean energy research studies. Visit www.bwresearch.com.

Data Source: Unless otherwise stated, all data are from the U.S. Energy and Employment Report, August 2024, by the U.S. Department of Energy (see Appendix B for methodology details). This methodology — adopted by the U.S. Dept. of Energy for its 2017 U.S. Energy and Employment Report, approved by the Office of Management and Budget and grounded on data collected by the Bureau of Labor Statistics — provides the broadly accepted best accounting of all U.S. energy workers.

For questions on BPA analyses please email: communications@building-performance.org

