# **District of Columbia**

## **Energy Efficiency Jobs in America**



### What are EE jobs?

Jobs that deliver goods and services that lower energy use by improving energy efficiency with a focus on appliances, buildings, data systems, financing, new technologies, and more.

#### What do EE workers do?

- Manufacture and install high-efficiency systems, controls, windows, insulation, and ENERGY STARcertified appliances and products in existing and new homes, commercial and industrial buildings.
- Design and construct high-performance buildings such as those earning nationally recognized sustainability and environmental performance ratings.
- Upgrade and repair heating, air conditioning, and ventilation (HVAC) and water heating equipment.
- Educate property owners and managers on building improvements to unlock savings for businesses, homeowners, schools, states, municipalities, military bases, and more.
- Analyze building data using software to maximize energy savings through targeted performance improvements and behavioral changes.
- Review and approve loans to finance energy savings performance contracts to improve the comfort, health, and operational costs of buildings.

#### **How does EE compare in District of Columbia?**

Energy efficiency is the largest energy sector in District of Columbia.



TDS = Transmission, Distribution & Storage

EPG = Electric Power Generation

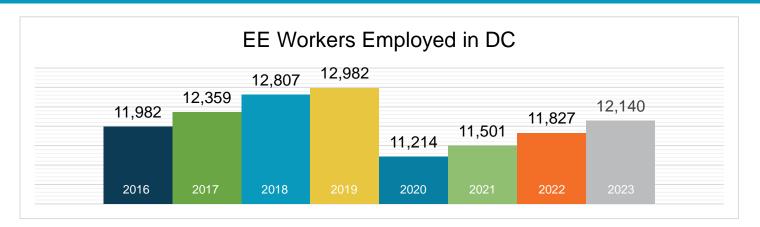
\*Includes other energy subsectors such as corn ethanol, woody biomass, large hydropower, and others.

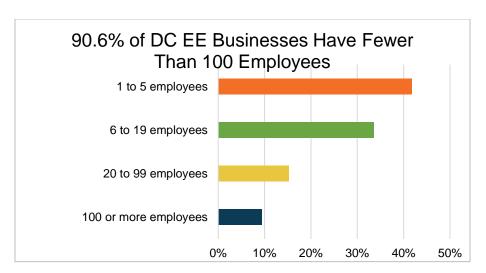
\*\*Nuclear (EPG & Fuels) = 162





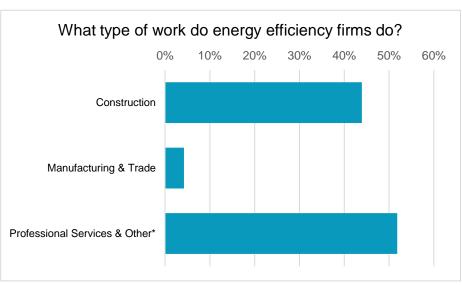
### What does EE look like in District of Columbia?



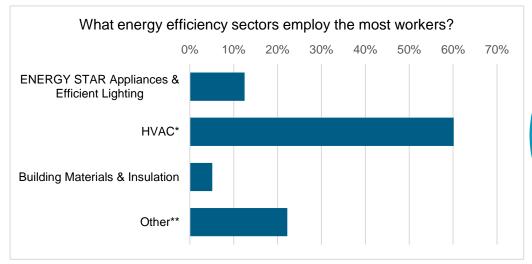


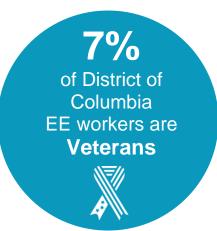


**EE** construction workers comprise 36% of District of Columbia's construction workforce



\*Professional services include finance/accounting, architecture, engineering, R&D, etc. and other includes maintenance, and business, and nonprofit organizations.

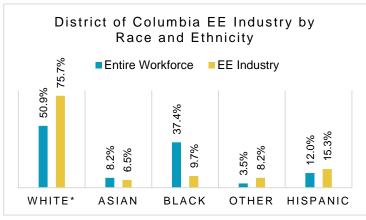




#### How is EE doing on diversity in District of Columbia?

Demographic data is critical to measure progress in expanding the diversity of the EE industry. A more inclusive industry that reflects the communities it serves is a stronger one that better meets the needs of all U.S. residents. Promoting diversity in hiring is key to maintaining a future workforce of qualified professionals and ensuring all District of Columbia communities are represented in the EE sector.

The EE industry needs to do more to prioritize minorities and women for training and support that enables access to employment at District of Columbia businesses.



\*Includes non-Hispanic and Hispanic whites.



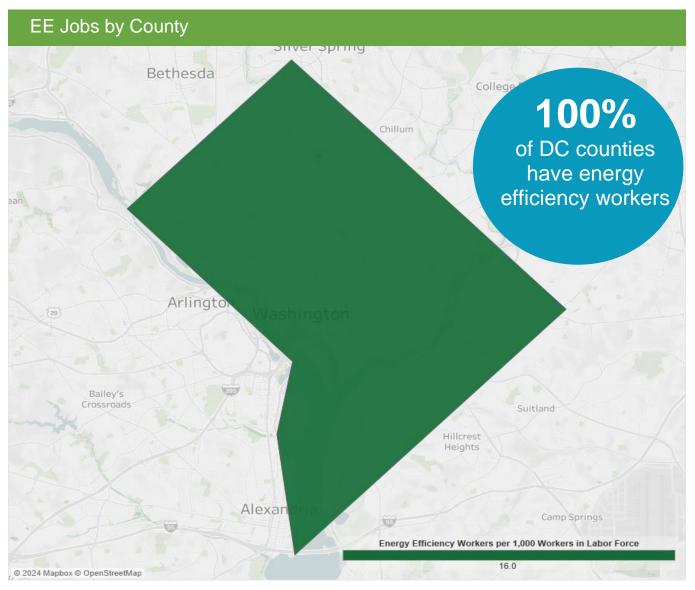
Note: The U.S. Bureau of Labor Statistics (BLS) only includes two genders in their survey. Non-binary gender data is missing from this document due to this limitation.



<sup>\*</sup>Heating, ventilation, air conditioning of higher than standard efficiency/renewable heating & cooling

<sup>\*\*</sup>Other such as energy audits, building certifications, and software services

## Energy Efficiency Jobs are Everywhere

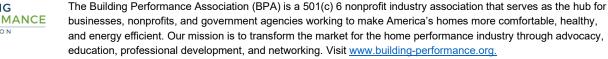


Congressional			Metropolitan Areas				
District	Jobs		Area	Jobs			
1	12,140		Washington-Arlington- Alexandria	12,140			

Council of the District of Columbia										
Wards	Jobs		Wards	Jobs		Wards	Jobs			
1	2,284		4	147		7	310			
2	8,134		5	275		8	112			
3	437		6	441						









E4TheFuture is dedicated to bringing clean, efficient energy home for every American and promotes energy solutions to advance climate protection and economic fairness. Visit <a href="www.E4TheFuture.org">www.E4TheFuture.org</a>.



BW Research Partnership is a full-service, economic and workforce research consulting firm with offices in Carlsbad, California and Wrentham, Massachusetts. It is the nation's leading provider of accurate, comprehensive energy and clean energy research studies. Visit <a href="https://www.bwresearch.com">www.bwresearch.com</a>.

Data Source: Unless otherwise stated, all data are from the U.S. Energy and Employment Report, August 2024, by the U.S. Department of Energy (see Appendix B for methodology details). This methodology — adopted by the U.S. Dept. of Energy for its 2017 U.S. Energy and Employment Report, approved by the Office of Management and Budget and grounded on data collected by the Bureau of Labor Statistics — provides the broadly accepted best accounting of all U.S. energy workers.

For questions on BPA analyses please email: communications@building-performance.org

