Florida

Energy Efficiency Jobs in America



What are EE jobs?

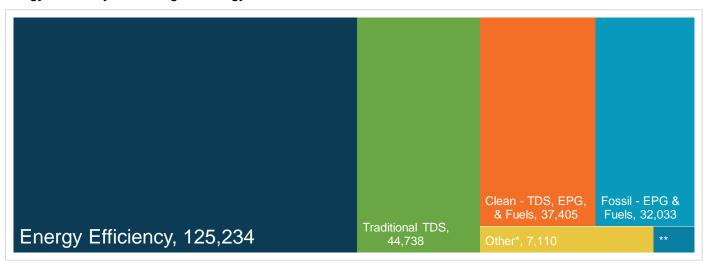
Jobs that deliver goods and services that lower energy use by improving energy efficiency with a focus on appliances, buildings, data systems, financing, new technologies, and more.

What do EE workers do?

- Manufacture and install high-efficiency systems, controls, windows, insulation, and ENERGY STARcertified appliances and products in existing and new homes, commercial and industrial buildings.
- Design and construct high-performance buildings such as those earning nationally recognized sustainability and environmental performance ratings.
- **Upgrade** and repair heating, air conditioning, and ventilation (HVAC) and water heating equipment.
- Educate property owners and managers on building improvements to unlock savings for businesses, homeowners, schools, states, municipalities, military bases, and more.
- Analyze building data using software to maximize energy savings through targeted performance improvements and behavioral changes.
- Review and approve loans to finance energy savings performance contracts to improve the comfort, health, and operational costs of buildings.

How does EE compare in Florida?

Energy efficiency is the largest energy sector in Florida.



TDS = Transmission, Distribution & Storage EPG = Electric Power Generation

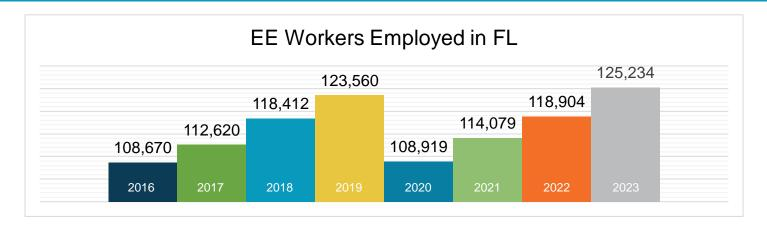
*Includes other energy subsectors such as corn ethanol, woody biomass, large hydropower, and others.

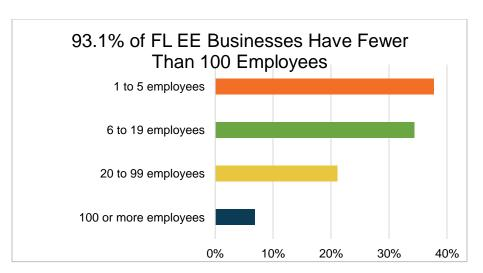
**Nuclear (EPG & Fuels) = 1,679





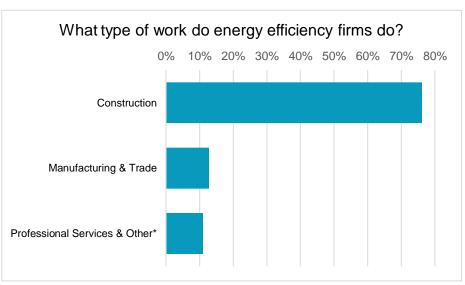
What does EE look like in Florida?



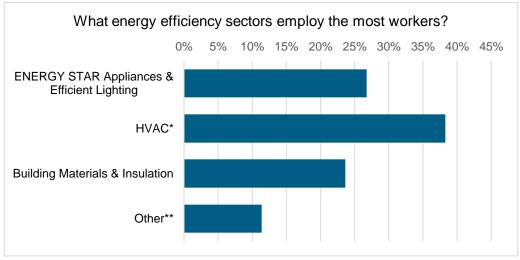








*Professional services include finance/accounting, architecture, engineering, R&D, etc. and other includes maintenance, and business, and nonprofit organizations.

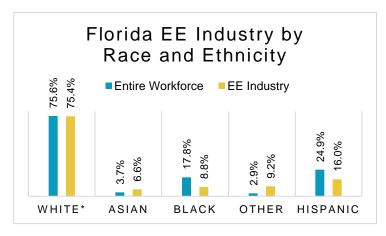




How is EE doing on diversity in Florida?

Demographic data is critical to measure progress in expanding the diversity of the EE industry. A more inclusive industry that reflects the communities it serves is a stronger one that better meets the needs of all U.S. residents. Promoting diversity in hiring is key to maintaining a future workforce of qualified professionals and ensuring all Florida communities are represented in the EE sector.

The EE industry needs to do more to prioritize minorities and women for training and support that enables access to employment at Florida businesses.



*Includes non-Hispanic and Hispanic whites.

Gender in the Florida EE Workforce 27%

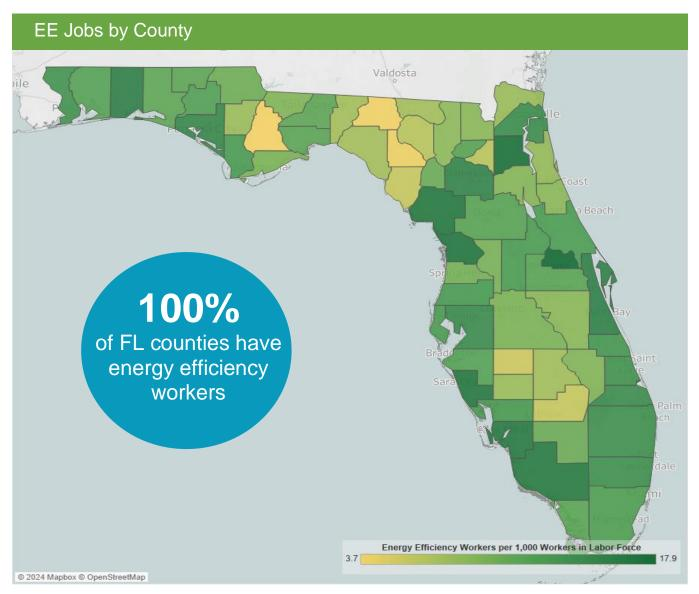
Note: The U.S. Bureau of Labor Statistics (BLS) only includes two genders in their survey. Non-binary gender data is missing from this document due to this limitation.



^{*}Heating, ventilation, air conditioning of higher than standard efficiency/renewable heating & cooling

^{**}Other such as energy audits, building certifications, and software services

Energy Efficiency Jobs are Everywhere



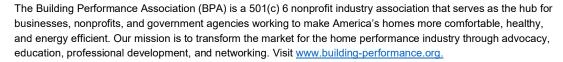
Metropolitan Areas							
Area	Jobs	Area	Jobs				
Cape Coral-Fort Myers	4,901	Orlando-Kissimmee-Sanford	17,090				
Crestview-Fort Walton Beach-Destin	1,761	Palm Bay-Melbourne-Titusville	3,717				
Deltona-Daytona Beach-Ormond Beach	2,541	Panama City	1,221				
Gainesville	2,135	Pensacola-Ferry Pass-Brent	2,451				
Jacksonville	9,969	Port St. Lucie	2,302				
Lakeland-Winter Haven	2,490	Punta Gorda	710				
Miami-Fort Lauderdale-West Palm Beach	36,482	Sebastian-Vero Beach	758				
Naples-Immokalee-Marco Island	2,793	Tallahassee	2,014				
North Port-Sarasota-Bradenton	4,824	Tampa-St. Petersburg-Clearwater	19,250				
Ocala	1,367	Rural	6,456				

State Senate									
District	Jobs		District	Jobs		District	Jobs	District	Jobs
1	3,038		11	2,211		21	2,440	31	5,168
2	2,568		12	4,150		22	1,339	32	2,303
3	2,879		13	2,221		23	4,903	33	3,156
4	5,995		14	1,391		24	766	34	4,108
5	2,472		15	1,719]	25	8,161	35	8,366
6	3,258		16	3,023		26	2,073	36	1,406
7	2,033		17	4,530		27	3,683	37	2,318
8	2,158		18	1,715		28	3,562	38	2,919
9	452		19	5,405		29	4,445	39	2,369
10	3,667		20	3,403		30	3,118	40	344

State House of Representatives									
District	Jobs		District	Jobs		District	Jobs	District	Jobs
1	1,196		32	1,028]	63	<10	94	1,896
2	912		33	431		64	1,157	95	629
3	614		34	1,028		65	730	96	717
4	944		35	440		66	1,349	97	732
5	1,019		36	1,043		67	741	98	715
6	887		37	1,118		68	1,063	99	1,644
7	912		38	513		69	416	100	1,204
8	1,322		39	1,617		70	2,011	101	484
9	640		40	326		71	709	102	1,143
10	768		41	175		72	1,078	103	1,938
11	1,671		42	906		73	382	104	29
12	1,743		43	43		74	895	105	919
13	1,283		44	1,016		75	1,138	106	878
14	573		45	555		76	2,287	107	679
15	441		46	1,947		77	918	108	1,197
16	956		47	1,028		78	1,933	109	802
17	1,111		48	189		79	243	110	247
18	556		49	470		80	1,510	111	826
19	446		50	309		81	1,691	112	4,730
20	1,928		51	1,371]	82	6,372	113	497
21	425		52	1,371		83	1,260	114	1,017
22	794		53	288		84	284	115	1,420
23	208		54	1,263		85	1,601	116	218
24	1,272		55	675		86	1,774	117	373
25	898		56	343		87	814	118	<10
26	498		57	1,201		88	1,108	119	64
27	339		58	1,662		89	2,901	120	838
28	2,029		59	72		90	151	_	
29	839		60	3,371		91	98		
30	1,603		61	421		92	3,720		
31	660		62	810		93	2,533		

Congressional						
District	Jobs					
1	5,235					
2	4,922					
3 4	4,113					
4	5,128					
5	6,051					
6	2,720					
7	6,580					
8	5,874					
9	3,475					
10	4,886					
11	3,738					
12	3,058					
13	5,017					
14	5,562					
15	4,225					
16	4,174					
17	5,971					
18	2,017					
19	5,180					
20	3,679					
21	4,763					
22	3,966					
23	4,382					
24	3,432					
25	3,919					
26	4,808					
27	4,470					
28	3,888					







E4TheFuture is dedicated to bringing clean, efficient energy home for every American and promotes energy solutions to advance climate protection and economic fairness. Visit www.E4TheFuture.org.



BW Research Partnership is a full-service, economic and workforce research consulting firm with offices in Carlsbad, California and Wrentham, Massachusetts. It is the nation's leading provider of accurate, comprehensive energy and clean energy research studies. Visit www.bwresearch.com.

Data Source: Unless otherwise stated, all data are from the U.S. Energy and Employment Report, August 2024, by the U.S. Department of Energy (see Appendix B for methodology details). This methodology — adopted by the U.S. Dept. of Energy for its 2017 U.S. Energy and Employment Report, approved by the Office of Management and Budget and grounded on data collected by the Bureau of Labor Statistics — provides the broadly accepted best accounting of all U.S. energy workers.

